

TABLE OF CONTENTS

About Robland	 3 - 5
KT 30	 6
KT30 PRO	 6
Options & accessories	 7
T120 TS	 8
T 120 TL	 9
T 120 TP	 10
Features	 11
Options	 11
Accessories	 12
Strengths	 12
Selection criteria	 13
Robland machines overview	 14 - 15
Disclaimer & contact details	 20



MADE IN BELGIUM SINCE 1968

ROBLAND is a privately owned Belgian company, that was founded in 1968 by Robert Landuyt. The first successes were achieved by building affordable qualitative universal woodworking machines, a large part of which are still in use today.

We do have all resources and competencies in house for product development, parts manufacturing, product assembly, sales and after sales support.

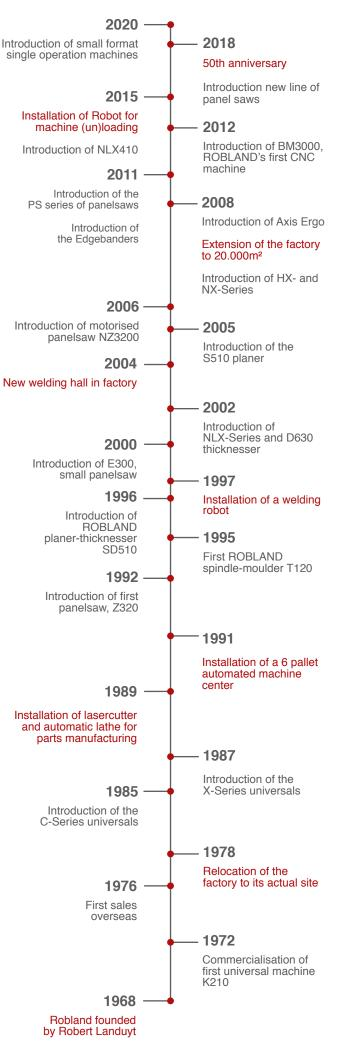
With our state of the art, highly automated, parts manufacturing machines we are able to remain cost effective while manufacturing in Belgium near the historical city of Bruges. Although our machines will last for years, this is not enough for us. A quality service and after sales support is key to ROBLANDs success. As we manufacture all machine parts ourselves, you can rely on spare parts always being rapidly available.

Our company mission is to offer woodworking machines with the best quality/price ratio to the high end Do-It-Yourself market and to the small and medium-sized enterprise market.


Our product portfolio, aimed at the second wood processing, includes panel saws, table saws, universal machines, planers, thicknessers, spindle moulders, horizontal mortisers, a semi-automatic boring machine, a CNC boring machine, edgebanders and dust extraction systems.

We have an international dealer network and currently export over 85% of our production worldwide to more than 100 countries. In its 20.000 m² large factory ROBLAND employs over 80 people.





PRODUCTION: FACTORY BRUGES, BELGIUM



Steel plate laser cutting



Computer assisted steel plate bending



Welding of frame



Powder coating



Part picking by robot



Surface scraping of cast iron table



Surface planing of cast iron table



Raw steel bars



Machining parts



Machining parts

SUBASSEMBLY



ASSEMBLY





LEVELLING & ALIGNMENT



PACKAGING

















KT30 with options

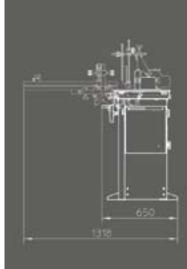
KT30 Technical Data

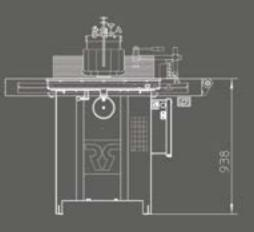
Voltage	230 V single phase
	3 X 230 V
	3 x 400 V
Motorpower single phase (S6)	2,2Kw / 3hp
Motorpower three pase (S6)	3 kW / 4hp
Weight	130 kg - 150 kg
Diameter & height of table opening	179 x 60 mm
Maximum tool diameter	180 mm - requires optional motor break
Spindle length	120 mm
Spindle stroke	140 mm
Spindle diameter	30 mm (option 50 mm)
Spindle rotation speed	6000 RPM single phase
	3000 / 6000 RPM three phase
Dust extraction	100 mm
Standard	Heavy steel table prepared to receive
	optional feeder

KT30 PRO

230 V single phase
3 X 230 V
3 x 400 V
2,2Kw / 3hp mono
3,7 kW / 5hp
150 kg - 185 kg 179 x 60 mm
179 x 60 mm
180 mm - requires optional motor break
122 mm
140 mm
30 mm (option 50 mm) 3000 / 6000 / 7500 / 10000 RPM
3000 / 6000 / 7500 / 10000 RPM
100 mm

100 mm Heavy steel table prepared to receive optional feeder Electrical connector for optional feeder Spindle rotation both clock- and counterclock wise








OPTIONS





ACCESSORIES





- Optional longer table with support beam

- Optional heavy duty fence for tools up to 250mm (requires optional motor break) providing easier repeatability and better air circulation for dus extraction.

Handwheel with integrated siko counter.

Cast iron tenoning table on heavy steel bars and tenoning hood for tools with diameter up to 250mm. (requires optional motor break)

Ring guard fence allowing to mould curved pieces.

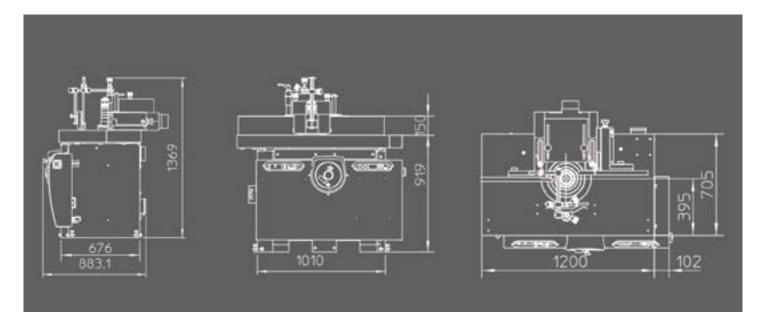
T120 TS



T120 TS with options

T120 TS Technical Data

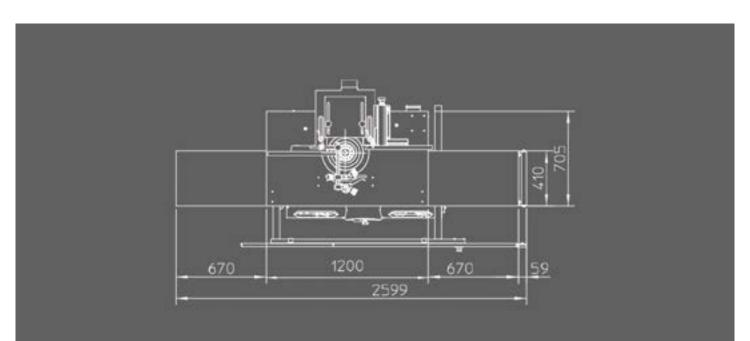
1 IZO TO TOOTIMOUT BUILU	
Voltage	3 x 230 V / 3 x 400 V
Motorpower (S6)	7 kW / 9,5 hp (option 9,2 kW)
Weight	560 kg
Shaft diameter (fixed)	50 mm
Shaft diameter (quick exchange)	30 / 32 / 40 / 50 mm / 1"1/4
Spindle length	180 mm
Spindle stroke	205 mm
Spindle rotation speed	3000 / 4500 / 6000 / 7000 / 10000 RPM
Dimensions cast iron table	1200 x 705 mm
Max. diameter and height table opening	320 x 95 mm
Table height	930 mm
Diameter dust extraction	120 mm





T120 TL Technical Data

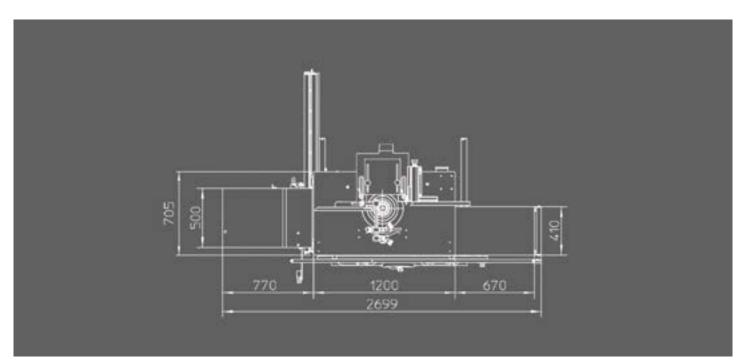
· · · · · · · · · · · · · · · · · · ·	
Voltage	3 x 230 V / 3 x 400 V
Motorpower (S6)	7 kW / 9,5 hp (option 9,2 kW)
Weight	655 kg
Shaft diameter (fixed)	50 mm
Shaft diameter (quick exchange)	30 / 32 / 40 / 50 mm / 1"1/4
Spindle length	180 mm
Spindle stroke	205 mm
Spindle rotation speed	3000 / 4500 / 6000 / 7000 / 10000 RPM
Dimensions cast iron table	1200 x 705 mm
Max. diameter and height table opening	320 x 95 mm
Table height	930 mm
Diameter dust extraction	120 mm





T120 TP Technical Data

Voltage	3 x 230 V / 3 x 400 V
Motorpower (S6)	7 kW / 9,5 hp (option 9,2 kW)
Weight	1070 kg
Shaft diameter (fixed)	50 mm
Shaft diameter (quick exchange)	30 / 32 / 40 / 50 mm / 1"1/4
Spindle length	180 mm
Spindle stroke	205 mm
Spindle rotation speed	3000 / 4500 / 6000 / 7000 / 10000 RPM
Dimensions cast iron table	1200 x 705 mm
Max. diameter and height table opening	320 x 95 mm
Table height	930 mm
Diameter dust extraction	120 mm



FEATURES T120







OPTIONS







PRO PACK (STANDARD)

- Micro adjustment and positioning by hand wheel and mechanical indicators
- The fence moves on linear guides
- Hand wheel with integrated analogue read-out height spindle moulder
- Electrical preparation for feeder

COMFORT PACK (OPTION)

- Swing away device to facilitate the removal of the fence of the table
- Motorized rise and fall of the spindle shaft
- Digital read-out of the spindle height

Motorised rise and fall of spindle shaft with integrated digital read-out. This read-out offers even more comfort and precision.

ALUMINIUM FENCES

In the standard configuration wooden fences are supplied limiting the risk of tool damage. Optionally they can be replaced by aluminium fences.

AIGNER FENCES

With additional bars the aigner fences further limit the opening under the fence and hereby provide additional safety.

INTERCHANGEABLE SPINDLE SYSTEM (on the T120 series)

The interchangeable spindle system allows on a T120 model to easily exchange the spindle. Following diameters are available: 30mm, 32mm, 40mm, 50mm, 1" 1/4 inch.

ACCESSORIES







STRENGTHS



TENONING TABLE T120

On the T120 TS and T120 TL a sliding table can be mounted with a cast iron tenoning table including fence and wood clamp.

COLLET HOLDER

A collet holder is available for T120 spindle-moulders that are equipped with an interchangeable spindle system.

COLLETS

A set of 18 collets is available with size 3 - 20 mm

Easy accessibility to change spindle speeds. 3000 / 4500 / 6000 / 7000 / 10000 RPM

Easy pickup system for the heavy duty fence on the T120 models optionally available. (+/- 80kg)

See-through clamp to make work easier and safer to see and control. Now standard on all T120 models.

Micro adjustment and positioning by handwheel with mechanical counters. The topcover runs on ergonomic linear guides for easy reference and increased precision.

Handwheels with mechanical counters ensure the exact positioning of topcover and fence.

SPINDLE - MOULDERS OVERVIEW

	KT30	KT30 PRO	T120S	T120L	T120P	
Machines basics						
Manual rise and fall	Х	Х	Х	Х	Х	
Electrical rise and fall	-	-	0	0	0	
Tenoning						
Sliding table	-	-	-	-	-	
(requires optional tenoning fence and we	oodclamp)					
Cast iron table with fence and woodclamp						
mounted on sliding rails	0	0	0	0	-	
Heavy duty cast iron table with						
fence and woodclamp	-	-	-	-	S	
Motor powers (S6)						
2,2 kW (3 hp) single phase	0	0	-	-	-	
<u>3 kW (4 hp) threephase</u>	S	S	-	-	-	
<u>7 kW 3 * 400 V</u>	-	-	Х	Х	Х	
7 kW 3 * 220 V	-	-	0	0	0	
9,2 kW 3 * 400 V	-	-	0	0	0	
9,2 kW 3 * 220 V	-	-	0	0	0	
Spindle rotation (RPM)						
3000 / 6000 (only 6000 in single phase)	Х	-	-	-	-	
<u>3000 / 6000 / 7500 / 10000</u>	-	Х	-	-	-	
<u>3000 / 4500 / 6000 / 7000 / 10000</u>	-	-	Х	Х	Х	
Spindle arbor (mm)						
30	S	S	0	0	0	
40	-	-	0	0	0	
50	0	0	S	S	S	
1" 1/4	-	-	0	0	0	
Interchangeable arbor	-	-	0	0	0	
Mechanical read-out						
Height (Siko counter)	0	0	S	S	S	
Digital read-outs						
Height	-	-	0	0	0	
Inclination	-	-	-	-	-	

PANEL SAWS

Machines to meet your needs & still within your means

HORIZONTAL SLOT MORTISER

52

LBM



THICKNESSERS



D 630

14

SPINDLE - MOULDERS



KBM





TABLE SAW



















DRILLING MACHINES









EDGEBANDERS





This brochure is for information purposes only. Robland reserves the right to modify machine configurations and specifications without prior notice. Standard configurations can change over time and by point of purchase. Please consult your local dealer for accurate and up to date information.

Robland NV

Kolvestraat 44 8000 Brugge - Belgium Tel: +32 50 458 925 info@robland.com www.robland.com



Follow us on Facebook www.facebook.com/Roblandmachines Follow us on Instagram www.instagram.com/robland_nv Follow us on YouTube www.youtube.com/robland